



MASW-007656 V1P

# GaAs Broadband DPDT Diversity Switch DC - 6.0 GHz

#### **Features**

• 802.11a + b/g Dual Band Applications

• Broadband Performance: DC - 6.0 GHz

• Low Insertion Loss: 0.75 dB @ 2.4 GHz

1.2 dB @ 5.3 GHz

High Isolation: 43 dB @ 2.4 GHz

27 dB @ 5.3 GHz

Fast Switching Speed: 0.5 μm GaAs PHEMT

• Lead-Free 3 mm 12-lead PQFN Package

100% Matte Tin Plating over Copper

Halogen-Free "Green" Mold Compound

260°C Reflow Compatible

### Description

M/A-COM's MASW-007656 is a broadband GaAs PHEMT MMIC diversity switch available in a low cost, lead-free 3 mm 12-lead PQFN package. The MASW-007656 is ideally suited for applications where very small size and low cost are required.

Typical applications are for WLAN IEEE 802.11a and 802.11b/g systems that employ two antennas for transmit and receive diversity. Other applications include cordless phones and base stations. Designed for high power, this DPDT switch maintains high linearity up to 6.0 GHz.

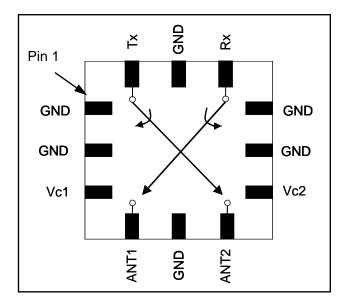
The MASW-007656 is fabricated using a 0.5 micron gate length GaAs PHEMT process. The process features full passivation for performance and reliability.

### Ordering Information <sup>1</sup>

Part Number	Package
MASW-007656-TR3000	3000 piece reel
MASW-007656-000SMB	Sample Test Board (Includes 5 Samples)

1. Reference Application Note M513 for reel size information.

### **Functional Schematic**



### **Pin Configuration**

Pin No.	Pin Name	Description		
1	GND	Ground		
2	GND	Ground		
3	V <sub>C1</sub>	Control 1		
4	ANT1	Antenna Port 1		
5	GND	Ground		
6	ANT2	Antenna Port 2		
7	V <sub>C2</sub>	Control 2		
8	GND	Ground		
9	GND	Ground		
10	Rx	Receive Port		
11	GND	Ground		
12	Tx	Transmit Port		
13	Paddle <sup>2</sup>	RF and DC Ground		

The exposed pad centered on the package bottom must be connected to RF and DC ground.

This PRELIMINARY Data Sheet contains information regarding a product M/A-COM has under development. Performance is based on measured results and target specifications. Commitment to produce in volume is not guaranteed.

\* Restrictions on Hazardous Substances, European Union Directive 2002/95/EC.

M/A-COM Inc. and its affiliates reserve the right to make changes to the product(s) or information contained herein without notice. M/A-COM makes no warranty, representation or guarantee regarding the suitability of its products for any particular purpose, nor does M/A-COM assume any liability whatsoever arising out of the use or application of any product(s) or information.

- North America Tel: 800.366.2266 / Fax: 978.366.2266
- Europe Tel: 44.1908.574.200 / Fax: 44.1908.574.300
- Asia/Pacific Tel: 81.44.844.8296 / Fax: 81.44.844.8298





MASW-007656 V1P

# GaAs Broadband DPDT Diversity Switch DC - 6.0 GHz

## Electrical Specifications: $T_A = 25$ °C, $Z_0 = 50\Omega$ , Vc = 0 V / 3 V, 8 pF Capacitor <sup>3</sup>

Parameter	Test Conditions	Units	Min.	Тур.	Max.
Insertion Loss <sup>4</sup>	2.4 GHz dB 2 - 4 GHz dB 4 - 5 GHz dB 5.3 GHz dB		_ _ _ _	0.75 0.80 1.00 1.20	_ _ _ _
Isolation (on/off or off/on)	2.4 GHz 4.9 - 6 GHz	dB dB	_	43 27	_
Isolation (on/on or off/off)	2.4 GHz 4.9 - 6 GHz	dB dB	_	7 12	_
Return Loss	2.4 GHz 4.9 - 6 GHz	dB dB	_	20 10	_
IP2	Two Tone, 15 dBm/Tone, 5 MHz Spacing 2.4 GHz 5.3 GHz 5.8 GHz	dBm dBm dBm		93 86 84	_ _ _
IP3	Two Tone, 15 dBm/Tone, 5 MHz Spacing 2.4 GHz 5.3 GHz 5.8 GHz	dBm dBm dBm	_ _ _	55 52 51	_ _ _
Input P-1dB	2.4 GHz 5.3 GHz 5.8 GHz	dBm dBm dBm		35 31 31	_ _ _
2 <sup>nd</sup> Harmonic	P <sub>IN</sub> = 20 dBm 2.4 GHz 5.8 GHz	dBc dBc	_	-76 -70	_
3 <sup>rd</sup> Harmonic	P <sub>IN</sub> = 20 dBm 2.4 GHz 5.8 GHz	dBc dBc	_	-76 -77	
Trise, Tfall	10% to 90% RF 90% to 10% RF	nS nS	_	80 88	_
Ton, Toff	50% control to 90% RF, and 50% control to 10% RF	nS	_	120	_
Transients	_	mV	_	6	_
Control Current	Vc  = 3 V	μA	_	6	_

<sup>3.</sup> For positive voltage control, external DC blocking capacitors are required on all RF ports.

<sup>4.</sup> Insertion loss can be optimized by varying the DC blocking capacitor value.

<sup>•</sup> Europe Tel: 44.1908.574.200 / Fax: 44.1908.574.300

Asia/Pacific Tel: 81.44.844.8296 / Fax: 81.44.844.8298

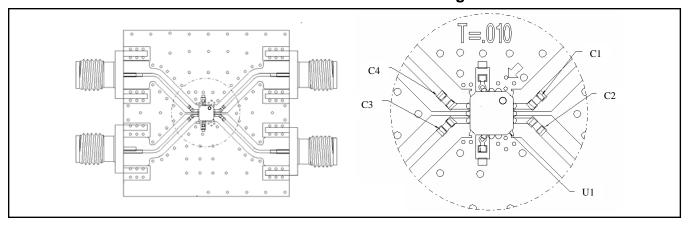




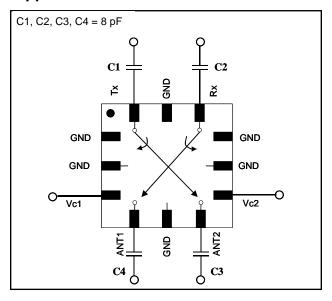
MASW-007656 V1P

# GaAs Broadband DPDT Diversity Switch DC - 6.0 GHz

### Evaluation Board for Lead-Free 3 mm 12-lead PQFN Package



### **Application Schematic**



## Absolute Maximum Ratings <sup>5,6</sup>

Parameter	Absolute Maximum			
Input Power @ 3 V Control	+31 dBm			
Input Power @ 5 V Control	+34 dBm			
Voltage	± 8.5 volts			
Operating Temperature	-40°C to +85°C			
Storage Temperature	-65°C to +150°C			

- 5. Exceeding any one or combination of these limits may cause permanent damage to this device.
- M/A-COM does not recommend sustained operation near these survivability limits.

## Truth Table 7,8

Control V <sub>c</sub> 1	Control V <sub>C</sub> 2	ANT 1 - Rx	ANT 1 - Tx	ANT 2 - Tx	ANT 2 - Rx
1	0	On	Off	On	Off
0	1	Off	On	Off	On
1	1	Off	Off	Off	Off
0	0	Off	Off	Off	Off

- 7. 1 = +2.9 V to +5 V, 0 = 0 V + 0.2 V.
- Differential voltage, V(state 1) V(state 0), must be 2.7 V minimum and must not exceed 8.5 V.

### **Handling Procedures**

Please observe the following precautions to avoid damage:

### **Static Sensitivity**

Gallium Arsenide Integrated Circuits are sensitive to electrostatic discharge (ESD) and can be damaged by static electricity. Proper ESD control techniques should be used when handling these devices.

- North America Tel: 800.366.2266 / Fax: 978.366.2266
- **Europe** Tel: 44.1908.574.200 / Fax: 44.1908.574.300
- Asia/Pacific Tel: 81.44.844.8296 / Fax: 81.44.844.8298



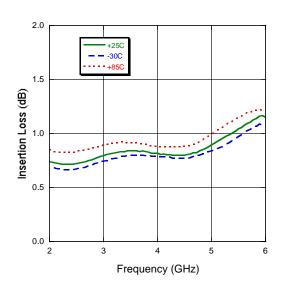


MASW-007656 V1P

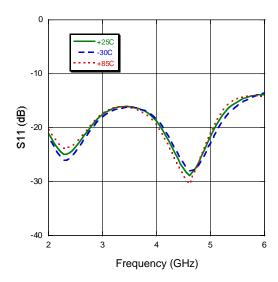
# GaAs Broadband DPDT Diversity Switch DC - 6.0 GHz

### Typical Performance Curves, 8 pF Blocking Caps

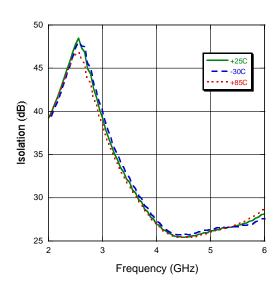
### Insertion Loss



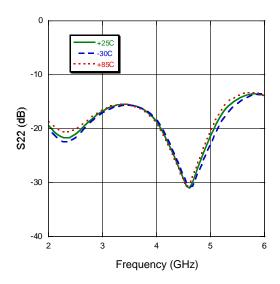
### Antenna Ports Return Loss



### Isolation



#### TX/RX Ports Return Loss



<sup>•</sup> Europe Tel: 44.1908.574.200 / Fax: 44.1908.574.300

<sup>•</sup> Asia/Pacific Tel: 81.44.844.8296 / Fax: 81.44.844.8298



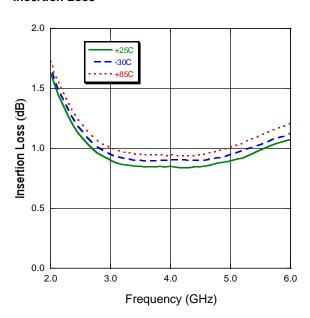


MASW-007656 V1P

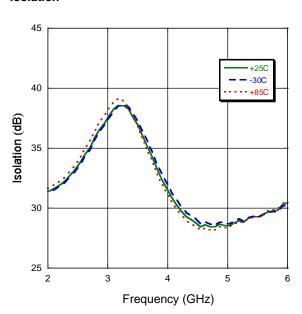
# GaAs Broadband DPDT Diversity Switch DC - 6.0 GHz

### Typical Performance Curves, 3 pF Blocking Caps

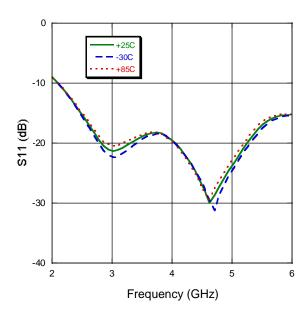
### Insertion Loss



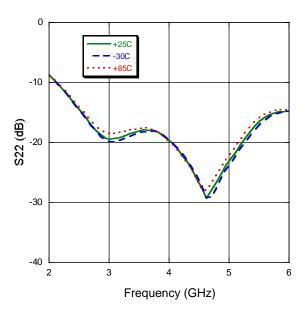
### Isolation



#### Antenna Ports Return Loss



#### TX/RX Ports Return Loss



- Europe Tel: 44.1908.574.200 / Fax: 44.1908.574.300
- Asia/Pacific Tel: 81.44.844.8296 / Fax: 81.44.844.8298

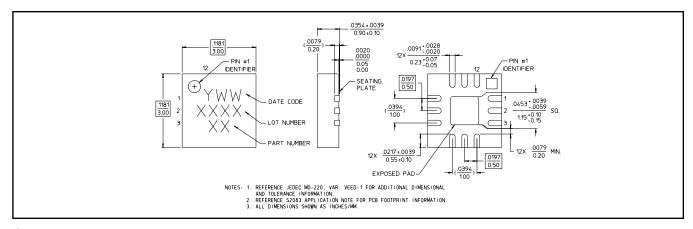




MASW-007656 V1P

# GaAs Broadband DPDT Diversity Switch DC - 6.0 GHz

### Lead-Free 3 mm 12-Lead PQFN<sup>†</sup>



<sup>&</sup>lt;sup>†</sup> Reference Application Note M538 for lead-free solder reflow recommendations.

<sup>•</sup> Europe Tel: 44.1908.574.200 / Fax: 44.1908.574.300

Asia/Pacific Tel: 81.44.844.8296 / Fax: 81.44.844.8298